
SERVICE-INSTRUCTIONS

FOR IMPELLER PUMPS TYP 2001







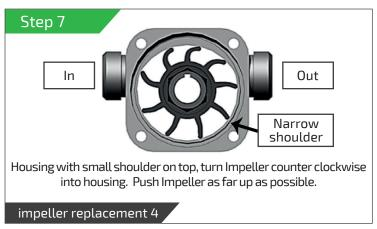














Reassemble pump vice versa.

The NIROSTAR TYP 2001 series comes without lateral discs.

SERVICE-INSTRUCTIONS

FOR IMPELLER PUMPS TYP 2000







Mortal danger - electric shock! Disconnect pump from power supply prior to working in it!

Impeller Pump Typ 2000-A



impeller replacement 1



Remove lateral disc (without hole) and 0-ring.

impeller replacement 2

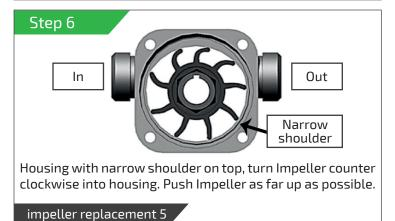




Remove O-ring, lateral disc with whole and lid rom the rear side. Release safety ring and press our shaft seal.









impeller replacement 3

Reassemble pump vice versa. The NIROSTAR TYP 2000 series comes without lateral discs.